

# FLEXIBLE AUTOMATED LIQUID HANDLING SOLUTIONS FOR NEXT GENERATION SEQUENCING WORKFLOWS









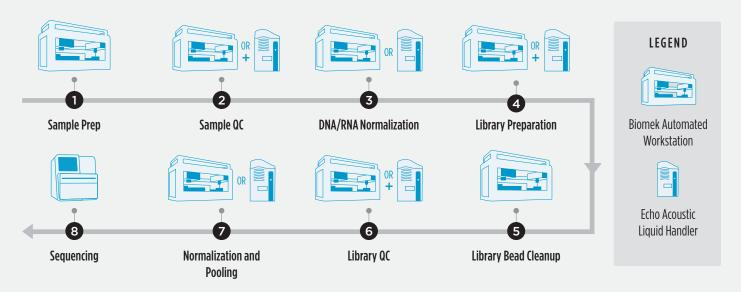


**Strike NGS workflow gold** with our broad portfolio of automated liquid handling solutions that leverage precise methods and custom applications for standard and reduced reaction volumes, delivering reliable, high-throughput results.

Our solutions can help you and your lab:

- Realize a new level of cost savings and throughput
- · Achieve end-to-end NGS automation at standard and reduced reaction volumes
- Easily automate your current and future workflows
- Deliver results with confidence by generating high-quality sequencing data

# Generate Accurate Data Faster by Automating Your NGS Workflow





# **Biomek Workstation Solutions**

# for Genomic Applications

# Biomek 4000 Automated Genomic Workstation



- Extended scalability by 12 deck positions with 4 off-deck mounts
- Flexibility provided by single or 8-channel pipette head options and on-the-fly automated exchange between tools

# Biomek i5 Automated Genomic Workstations



- 25 deck positions to support mid-throughput workflows
- Multichannel or Span-8 with aripper options

# Biomek i7 Automated Genomic Workstations



- Spacious, open-platform with 45 deck positions for highthroughput applications
- Hybrid Workstation with Multichannel pod, Span-8 pod and two independent grippers. Other pipetting configurations are possible as well.

### Biomek i-Series Hardware Features



60, 300 and 1200 μL Multichannel heads with 96 and 384 options for flexible transfer options including individual tip(s), column(s), row(s), patterns



span-8 pod equipped with conductive Liquid Level Sensing (LLS), allows sample volume tracking through Biomek software



"High-access" rotating gripper optimizes access to high-density decks, allows for direct device integrations.



Optional HEPA filter integration for environmental control. Optional enclosure to provide dust protection.

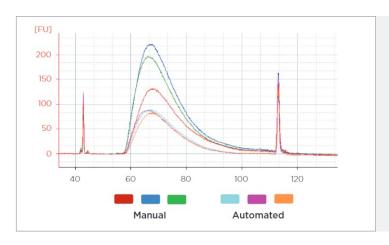


Integrated devices for process control - e.g. Peltiers, shakers and thermocyclers

# Successful Library Preparation Evident by QC and Sequencing Data

Obtaining reliable and repeatable results that meet the specifications of reagent vendor standards is crucial to successful automation. Therefore, we partner with customers and leading technology vendors to develop and deliver the best solutions to suit your needs. Our portfolio of Biomek Automated Workstation methods are demonstrated to generate quality data using real-world samples.

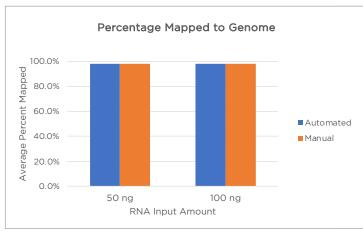
#### **Biomek i-Series Demonstrated Methods**



#### QC Data

Bioanalyzer traces showing consistent sizing between automated and manual libraries. The average size of the manual libraries was 267 bp, while the automated library average size was 266 bp.

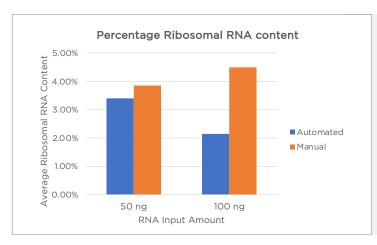
E.g. Biomek i7 Automated Workstation method for Roche KAPA HyperPrep/ HyperPlus Kit



#### **Sequencing Data**

Greater than 97 percent of sequenced reads that mapped to the reference genome.

E.g. Biomek i7 Automated Workstation method for Roche KAPA mRNA HyperPrep Kit



### **Sequencing Data**

Low percentage of ribosomal RNA content in prepared libraries indicates an efficient capture of mRNA molecules.

E.g. Biomek i7 Automated Workstation method for Roche KAPA mRNA HyperPrep Kit

# Complete Your Workflows With Our Genomic Reagents

NGS workflows are complemented by a growing portfolio of genomic reagent kits from Beckman Coulter Life Sciences, which currently includes nucleic acid extraction and purification solutions for a range of input material. Our high-performance SPRI technology uses paramagnetic beads to selectively immobilize nucleic acids by type and size, and optimized binding conditions enable highly specific separation and cleanup protocols. Portfolio examples include:

Nucleic Acid Purification



### **AMPure XP Reagent**

- Removes primers, unincorporated dNTPs, primer dimers, salts and other contaminants
- Eliminates fragments < 50 bp
- Recovers both double- and single-stranded DNA templates
- No PCR degradation after storage at 4° C for 7 days
- Captures DNA > 100 bp

Size Selection



### **SPRIselect Reagent**

- Used for fragment size selection for library construction in NGS processes
- Validated for target fragments between 150 bp to 800 bp in length
- Tight manufacturing specifications ensure run-to-run and lotto-lot reproducibility

RNA Isolation



### **RNA Family Kit**

#### Blood, Cell, Tissue and Viral kits

- Extract RNA from blood (PAXgene tubes), cultured eukaryotic cells, tissue, or saliva and swab transport media
- Produce high-quality RNA compatible with a variety of analysis techniques, such as NGS, microarray, or qRT-PCR

cfDNA Extraction



### Apostle MiniMax™ Kit

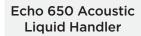
### High Efficiency cfDNA Isolation Kit

- Isolates cfDNA from 1-5 mL of plasma for liquid biopsy
- Demonstrated compatibility with a variety of collection tubes



Echo acoustic liquid handling (LH) technology revolutionizes genomic applications by using sound energy to enable highly accurate, fully automated, non-contact dispensing of fluids in nL to µL volumes. By reducing reaction volumes, the Echo LH offers significant cost savings in reagents, and considerable amount of time savings for barcoding/indexing and normalization and pooling while preserving data quality.



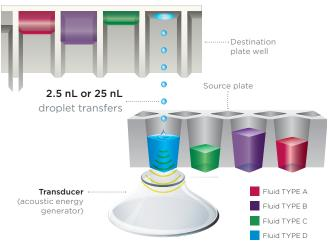




Echo 525 Acoustic Liquid Handler

# How Does the Echo LH Move Liquids with Sound?

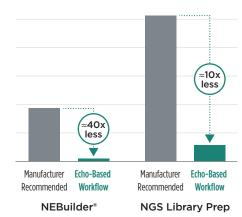
The heart of the Echo technology is a transducer which receives radio frequency energy and converts it to ultrasounds, which then are transferred to the liquid inside the source well. Using the proprietary dynamic fluid analysis algorithm, the Echo LH determines fluid composition and height, and the power needed to eject a precise volume of fluid into an inverted destination well. This analysis happens in milliseconds, enabling very fast, precise and accurate transfers of nanoliter droplets (less than 8% CV and less than 10% inaccuracy). The desired transfer volumes are achieved by rapidly transferring multiple droplets per second. Transfers can be made from any well in the source to any well in the destination in under a second.



Acoustic droplet ejection - The transducer is positioned below the source microplate well and emits focused sound energy repeatably to the meniscus of the fluid to be transferred. A stream of 2.5 or 25 nL droplets (model dependent) is reliably ejected into a well of an inverted destination microplate

# Low-Cost, Highly Efficient NGS Library Preparation

As the cost of sequencing has gone down, the cost of library preparation is becoming the bottleneck in many high-throughput NGS applications, such as high-throughput amplicon sequencing, or shotgun sequencing in microbial or single cell research. One way to reduce library prep cost is to reduce reaction volumes, therefore there is a need for a liquid handler than can go to submicroliter volumes accurately and precisely. Tip-less Echo liquid handling systems offer up to 100-fold less reagent costs through miniaturization while ensuring high library quality and repeatability.<sup>1</sup>



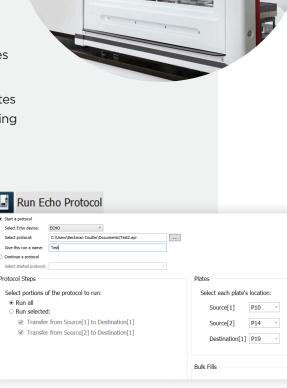
# Integrating Biomek Automated Workstation and Echo Acoustic Liquid Handler


The Biomek Workstation coupled with an Echo 525 LH provide the full workflow automation with the advantages of the acoustic dispensing. The Biomek Workstation can directly integrate the Echo LH and control the Echo application protocols, enabling both instruments to work together to accomplish a complex workflow. This is further enabled by integrating mixing and thermal cycling onto the Biomek Workstation to have full workflow capability.



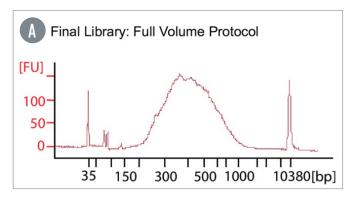
Directly integrate the Echo LH to enable Biomek methods to process plates using Echo applications version 1.8 protocols.

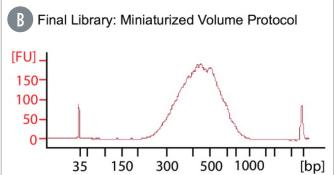
- Protocols developed using the Echo LH as a standalone instrument can be automated using the Biomek methods
- Run one or more Echo LH protocols in a Biomek methods
- Run a full Echo LH protocol at one time, or run only selected plates within the Echo protocol
- Full use of all features in the Echo LH application software including identical well content and Echo applications reports
- Visually assign plates to the Echo LH protocols or use barcoded plates with an Echo LH picklist transfer file
- Echo LH well volume, dispense and exception data is assigned to plates handled in the Biomek method for additional calculations and reporting





# Reduced Reaction Volume for Cost and Time Savings





Metagenomic NGS libraries were prepared at 10-times smaller reaction volumes, using the Echo 525 LH. Final libraries produced by the full volume and miniaturized protocols have similar fragment distributions. (A) Bioanalyzer trace of a 5 ng HeLA RNA final library prepared with (A) full volume protocol using manual methods, (B) the miniaturized protocol on Echo 525 LH.<sup>2</sup>

 $Mayday\ MY, Khan\ LM, Chow\ ED, Zinter\ MS,\ DeRisi\ JL\ (2019)\ Miniaturization\ and\ optimization\ of\ 384-well\ compatible\ RNA\ sequencing\ library\ preparation.\ PLOS\ ONE\ 14(1):\ e0206194.\ https://creativecommons.org/licenses/by/4.0/\ Images\ used\ with\ no\ changes.$ 

Cost savings of reduced reaction volume

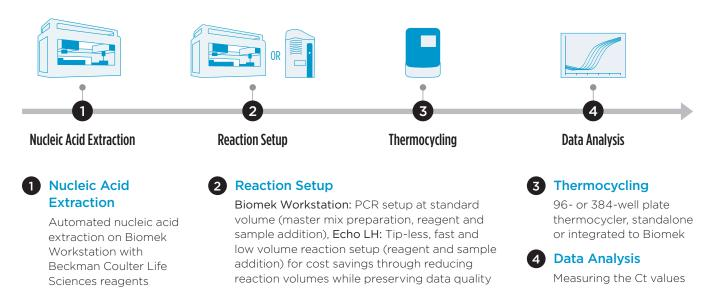
	FULL VOLUME PROTOCOL	MINIATURIZED PROTOCOL
Reagents	\$13,427	\$1824
Other reagents	\$2024	\$282
Tips	\$1085	\$1020
Plates/tubes	\$112	\$14
Source plate	N/A	\$21
TOTAL	\$16,648	\$3,161

Time savings of reduced reaction volume

	FULL VOLUME PROTOCOL	MINIATURIZED, AUTOMATED PROTOCOL
Calculations/planning	120 minutes	10 minutes
Aliquoting RNA	120 minutes	120 minutes
Drying RNA	N/A	25 minutes
Master mix preparation	120 minutes	10 minutes
Dispensing master mixes	215 minutes	45 minutes
Incubations	5808 minutes	242 minutes
Bead cleanups	2880 minutes	120 minutes
Quality check	Using the fragment analyzer and iSeq, QC time is equivalent for 384 samples	
Pooling	720 minutes	20 minutes
TOTAL	9,883 minutes (~166 hours)	592 minutes (-10 hours)

~80% cost savings and ~90% time savings for reduced reaction volumes (10 times smaller) on the Echo LH compared to the manual and full volume methods.

### A General qPCR Workflow

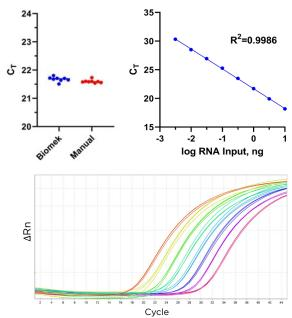


# Automated qPCR on Biomek Automated Workstation: Flexibility to Automate to Meet Throughput and Walkaway Needs

Automation on Biomek Workstations replaces repetitive pipetting steps in PCR/qPCR setup. Biomek Workstation allows the flexibility to work with multiple plate formats including 96 and 384, with any combination of reaction components. On-deck temperature control by Peltier maintains sensitive reagents at the appropriate temperature, minimizing the possibility of assay failure. Complete workflow automation is achieved through integration of automated thermocyclers, reducing hands-on time and associated human errors.

### Biomek i7 Workstation GAPDH qPCR Assay

The calculated CT values are in excellent agreement between manual reaction preparation (21.60  $\pm$  0.06) and Biomek automated reaction prep (21.68  $\pm$  0.08) for GAPDH qPCR assay. As expected, a concentration dependent shift in the fluorescence trace was observed. The highest amount of RNA input (10 ng) produced a CT value of 18.2  $\pm$  0.1, while the lowest concentration tested (3 pg) had a CT value of 30.33  $\pm$  0.09. When the calculated CT value was plotted as a function of RNA input an excellent linearity (R2 = 0.9986) was observed.



### Integrating the Echo LH into an Access System for Robotic Plate Handling

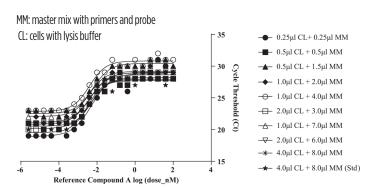


An example Access Workstation with third-party devices for peeling, centrifugation, bulkfilling, sealing and qPCR cycling, to automate reaction setup for qPCR screening around an Echo Liquid Handler.

The benefits of using the Echo LH can be a solution for a number of assays. Access Systems are designed for modular and configurable workflow automation. Using robotic plate handling and third-party devices, the systems optimize workflow scheduling around Echo protocols. Integrate two Echo LHs to allow simultaneous use of different instruments to assemble various assays. The Access Workstation is a benchtop robotic platform for most any application. The Access Single Robot System and Dual Robot System (Access SRS and DRS) are designed with docking carts where many third-party devices are integrated vertically in a small footprint for greater capability, with optional HEPA air handling or low humidity HVAC attachment for the appropriate environment in the enclosure for your assays.

# RT-qPCR on Echo 525 LH: 0.5 μL RT-qPCR, Similar Performance to 12 μL

Effect of reference compound A on hepatitis C virus (HCV) replicon RNA synthesis in human hepatoma (Huh7) cells was studied using RT-qPCR (TaqMan) analysis of the HCV replicon RNA level (CT). Huh7 cells were treated with increasing concentrations of reference compound A for 72 h. Increases in CT values indicate decreasing replicon RNA levels; each CT reflects a two-fold change in RNA level from baseline. Same performance was observed between reduced volume reactions, as compared to standard reaction volumes, set up using traditional methods.



Agrawal S, Cifelli S, Johnstone R, Pechter D, Barbey DA, Lin K, Allison T, Agrawal S, Rivera-Gines A, Milligan JA, Schneeweis J, Houle K, Struck AJ, Visconti R, Sills M, Wildey MJ, Utilizing Low-Volume Aqueous Acoustic Transfer with the Echo 525 to Enable Miniaturization of qRT-PCR (Vol. 21(1)) pp 57-63, copyright © 2015 by Society for Laboratory Automation and Screening, Reprinted by Permission of SAGE Publications

# Integrating the Biomek Workstation into a Complete, Multi-Device Robotic System


Genomic applications using the Biomek Workstation can include robotic plate handling to obtain full walkaway solutions, for sample-to-results processing errors that can come from manual processing. The engineers in the Access Solution Group at Beckman Coulter Life Sciences can help create a solution to meet these needs, with the ability to integrate more than 300 third-party devices from over 60 manufacturers in different laboratory settings. Our SAMI EX scheduling software works to plan workflows and batching to maintain incubation times for reproducibility of results.



An example laboratory system with Biomek i7 Workstation and integrated devices to fully automate nucleic acid isolation from sample tubes, amplification reaction setup and qPCR/RTqPCR automation, in one system. Users load the sample tubes and needed consumables, and the system processes the samples to generate results.

# **Consumables**

### Biomek Workstation and Echo LH Qualified for Genomic Applications





### **Biomek Pipetting Tips**

- RNase- and DNase-free\*: Ensures high-quality nucleic acid purification and reliable testing results.
- DNA-free (human & mouse) and PCR inhibitor-free: Confirms
  the absence of any contaminants (microbial or mammalian) that
  contribute to erroneous results and interfere with PCR.
- **Pyrogen-free:** Addresses pyrogen-sensitive applications, such as cell transformations and preparative protocols that use extracted biological material for in vivo experimentation.
- Trace metal-free: Reduces chemical interference due to chelation and denaturation.

# Echo LH Qualified Source Microplates ensure precise, accurate liquid transfers, delivering the best possible results in miniaturized assays. Echo LH qualified source microplates are deionized and are packaged in anti-static bags to ensure precise drop placement. Microplates are available with low dead volume, custom barcode, DNAse- and RNAse-free or sterile options.









The MicroClime Environmental Lid minimizes edge effects and preserves the concentrations of solutions in microplate wells. The novel fluid-absorbing matrix inside the lid can be loaded with water or a compatible solvent to create a vapor barrier, protecting the sample from evaporation and greatly reducing edge effects, and therefore increasing the microplate efficiency by 37%.



Acoustic Sample Tubes from Azenta Life Sciences transform workflows by enabling acoustic dispensing directly from tubes, on Echo 650 Series LHs. The tubes can be accessed individually – ideal for applications that require subsets of large reagent or sample libraries to be accessed frequently.

<sup>\*</sup> Free means: Bio-certification "free of" claims are defined as the lower limit of detection based on the sensitivity of the test method or instrumentation used.

### Beckman Coulter Life Sciences Service and Support



### **Maximize Your Instrument Performance**

Timely service and preventive maintenance are essential for optimal instrument performance and data quality. Beckman Coulter Life Sciences offers a wide range of service contract options for the Biomek Workstations, Echo Liquid Handlers and Access Laboratory Workstations and Systems to fit every lab's needs and budget.

Our application scientists have extensive experience with genomic workflows and provide support and training on all our product offerings to help you maximize the use of your systems.

beckman.com

#### REFERENCES

- Shapland EB, Holmes V, Reeves CD, et al. Low-Cost, High-throughput Sequencing of DNA Assemblies Using a Highly Multiplexed Nextera Process. Shapland et al., ACS Synth. Biol., 2015. doi.org/10.1021/sb500362n
- 2. Mayday MY, Khan LM, Chow ED, Zinter MS, DeRisi JL (2019) Miniaturization and optimization of 384-well compatible RNA sequencing library preparation. PLoS ONE 14(1): e0206194. https://doi.org/10.1371/journal.pone.0206194

The method/application illustrated is for demonstration only, and is not validated by Beckman Coulter. Beckman Coulter makes no warranties of any kind whatsoever express or implied, with respect to this protocol, including but not limited to warranties of fitness for a particular purpose or merchantability or that the protocol is non-infringing. All warranties are expressly disclaimed. Your use of the method is solely at your own risk, without recourse to Beckman Coulter. Not intended or validated for use in the diagnosis of disease or other conditions.

Products identified are not for use in diagnostics procedures.

© 2022 Beckman Coulter, Inc. All rights reserved. Beckman Coulter, the stylized logo, and the Beckman Coulter product and service marks mentioned herein are trademarks or registered trademarks of Beckman Coulter, Inc. in the United States and other countries. ECHO is a trademark or registered trademark of Labcyte Inc. in the United States and other countries.

All other product names and brands are properties of their respective owners.

